
General Arrangement Elevations - Sheet 1

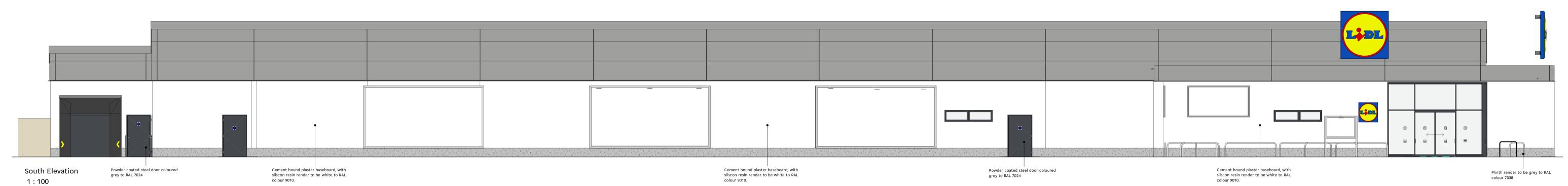
07381-SPACE-00-XX-DR-A-02-0001-S3-P2

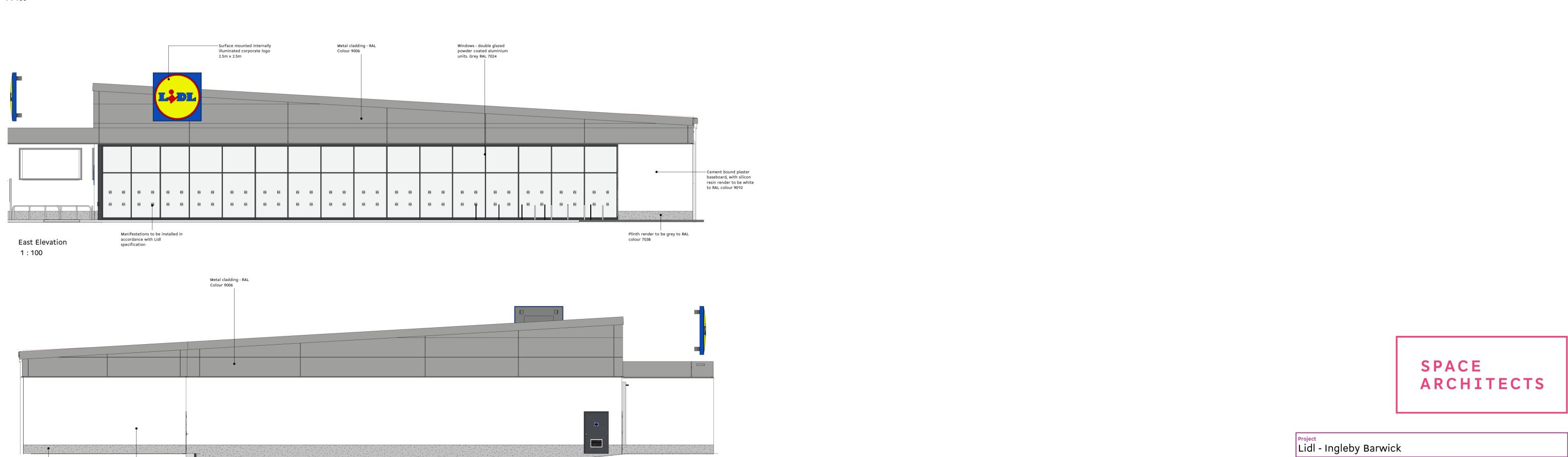
Project No. Originator Volume O7381 SPACE 00

Level - Type - Role - Class. - No Suitability XX-DR-A-02-0001 S3

Revision P2







SUITABILITY REFERENCE (BS1192:2007): S0 = Work in Progress S1 = Shared - Fit for Construction S2 = Shared - Fit for Construction but with Comments C2 = Documentation - Fit for Construction B2 = Documentation - Fit for Construction but with Comments C3 = Shared - Fit for Construction but with Comments C3 = Shared - Fit for Construction but with Comments C4 = Shared - Fit for Construction but with Comments C4 = Shared - Fit for Construction but with Comments C5 = Shared - Fit for Construction but with Comments C5 = Shared - Fit for Construction but with Comments C5 = Shared - Fit for Construction but with Comments C5 = Shared - Fit for Construction but with Comments C5 = Shared - Fit for Construction but with Comments C5 = Shared - Fit for Construction but with Comments C5 = Shared - Fit for Construction but with Comments C5 = Shared - Fit for Construction but with Comments C5 = Shared - Fit for Construction but with Comments C5 = Shared - Fit for Construction but with Comments C5 = Shared - Fit for Construction but with Comments C5 = Shared - Fit for Construction but with Comments C5 = Shared - Fit for Construction but with Comments C5 = Shared - Fit for Construction but with Comments C5 = Shared - Fit for Construction but with Comments C5 = Shared - Fit for Construction but with Comments C5 = Shared - Fit for Construction but with Comments C5 = Shared - Fit for Construction but with Comments C5 = Shared - Fit for Construction but with Comments C5 = Shared - Fit for Construction but with Comments C5 = Shared - Fit for Construction but with Comments C5 = Shared - Fit for Construction but with Comments C5 = Shared - Fit for Construction but with Comments C5 = Shared - Fit for Construction but with Comments C5 = Shared - Fit for Construction but with C6 = Shared - Fit for Construction but with C6 = Shared - Fit for Construction but with C6 = Shared - Fit for Construction but with C6 = Shared - Fit for Construction but with C6 = Shared - Fit for Construction but with C6 = Shared - Fit for Construction but with C6 =

Plinth render to be grey to RAL colour 7038

West Elevation

1:100

Cement bound plaster baseboard, with silscon resin render to be white to RAL colour 9010.